





Sample Item #: 92675



The Muse mosaics shown are all 7/8" \times 7/8" (22 \times 22mm) Muse mosaics are face-mounted on paper. Sheet measurements vary depending on pattern.



The Muse mosaics shown, are all 7/8" \times 7/8" (22 \times 22mm). Muse mosaics are face-mounted on paper. Sheet measurements vary depending on pattern.



Pamper Oxygen Irid, Oxygen Matte, Oxygen Non-Irid



Crème Brûlée Oxygen Irid, Sandstone Irid, White Irid



Beach Blonde Clear Irid, Moonstone Non-Irid, Sandstone Irid



EscapeCane Irid, Clear Irid,
Fleet Blue Irid



Breathe Clear Matte, Tide Irid, Tide Matte



Cool WatersBondi Irid, Pacific Non-Irid,
White Irid, Oxygen Matte




CrystalsPlatinum Irid, Sapphire Irid,
Oxygen Matte, Pacific Irid



Indigo Sapphire Irid, Sapphire Non-Irid, Bondi Irid, Bondi Non-Irid



VeilOxygen Irid, Oxygen Matte,
White Irid, White Matte



Blue Eyes Pacific Irid, Pacific Matte, Clear Irid, Pearl Irid



Lagoon Tropical Reef Irid, Tropical Reef Matte, Tropical Reef Non-Irid, Tide Irid, Tide Matte, Tide Non-Irid, Tourmaline Irid



Cypress Bay Bondi Irid, Tide Irid, Tropical Reef Irid



Promise White Irid, White Matte, Oxygen Irid, Oxygen Matte, Platinum Irid



Summer Isle Clear Non-Irid, Equator Non-Irid, Oxygen Non-Irid



Puget Sound Clear Non-Irid, Equator Irid, Fleet Blue Irid, Oxygen Irid




Sundowner Harvest Irid, Fleet Blue Irid, Fleet Blue Non-Irid, Bondi Matte, Bondi Irid



Whisper Oxygen Non-Irid, Platinum Irid, Platinum Matte



Sultry Platinum Irid, Platinum Matte, Shadow Irid, Shadow Matte



ObsidianBlack Matte, Pewter Irid,
Shadow Matte, Shadow
Non-Irid




Bossanova Sapphire Irid, Truffle Non-Irid, Cane Matte, Platinum Irid



Meringue Canary Matte, Oxygen Matte, Canary Non-Irid, White Non-Irid



Frontier Cane Irid, Harvest Irid, Sandstone Irid



Spring Fling Platinum Matte, Oxygen Irid, Canary Matte, Canary Non-Irid



Mendocino Cane Irid, Harvest Irid, Tahoe Irid



Suede Cane Irid, Cane Matte, Harvest Irid, Harvest Matte



Ice TeaCane Irid, Harvest Irid,
Oxygen Irid




Candlelight Platinum Irid, Cane Irid, Shadow Irid



Paloma Cane Irid, Tahoe Irid, Truffle Matte



Copper ToneCane Irid, Harvest Irid, Incense Irid




EnchantmentCane Irid, Incense Irid,
Olive Non-Irid



Tapenade Bronze Irid, Olive Irid, Olive Non-Irid



Tiger's Eye Harvest Irid, Truffle Irid, Truffle Matte, Truffle Non-Irid




Moroccan Desert Black Non-Irid, Bronze Irid, Pewter Irid



Northern LightsBlack Non-Irid, Incense Irid,
Tourmaline Irid




Tortoiseshell Shadow Non-Irid, Truffle Irid, Truffle Non-Irid



Rave Black Non-Irid, Pewter Irid, Red Non-Irid



Disco Inferno Incense Irid, Red Irid, Red Non-Irid



Cinnabar Henna Irid, Henna Matte, Henna Non-Irid

Create your own custom blend by combining any of the colors and finishes from our Muse lines. Custom blends available in mosaic field, patterns, and Muse gradients.

Ш


+

TWILIGHT SOLIDS

Muse's Twilight finish is a specialty finish with a distinctive metalic texture that sets itself apart from the rest of the mosaic color palette.



Silver Lining #284



Torrey Pines #288



Eclipse #289




Sun Kiss #285



Alpenglow #282




Midnight Love #281



Tide Pool #283



Kismet #280



Moonstruck #287



All Twilight blends shown in $7/8" \times 7/8"$ (22 x 22mm) mosaic field. Blends are also available in $7/8 \times 13/8"$ (22 x 35mm) and 1 $3/8" \times 13/8"$ (35 x 35mm), and Muse patterns. Muse mosaics are face-mounted on paper. Sheet measurements vary depending on pattern.




Summer Affair Kismet, Cane Irid, Oxygen Irid, Oxygen Matte



PurityOxygen Irid, Sun Kiss, White
Non-Irid



AdorationClear Irid, Oxygen Matte,
Tide Pool



FlirtOxygen Irid, Oxygen Matte,
Platinum Irid, Silver Lining




Soul MateCane Irid, Eclipse, Shadow
Irid, Truffle Matte




Sixth Sense Cane Irid, Cane Matte, Sun Kiss



Love Potion Clear Irid, Fleet Blue Irid, Torrey Pines



Fascination Moonstruck, Shadow Irid, Shadow Matte




Encounter Eclipse, Sandstone, Shadow Irid



Rendezvous Alpenglow, Harvest Irid, Midnight Love, Truffle Non-Irid, Truffle Matte



Love at First Sight Clear Irid, Equator Irid, Silver Lining



Transfix Black Non-Irid, Midnight Love, Shadow Irid




Smokey Blues Sapphire Irid, Sapphire Non-Irid, Black Matte, Moonstruck

CUSTOMIZATION

Create your own custom blend by combining any of the colors and finishes from our mosaic color palette with the unique metallic look of the Twilight finish at www.glasstile.com

⋖

Mosaic patterns can be customized using any combination of colors and finishes from our standard color palette. All sizes nominal. **Try our custom blend tool at www.glasstile.com**



7/8" x 7/8" (22x22mm) Straight Set Nominal Sheet Size: 12 1/8" x 12 1/8" (308 x 308mm)



7/8" x 1 3/8" (22x35mm) Straight Set Nominal Sheet Size: 12 1/8" x 12 5/8" (308 x 321mm)



1 3/8" x 1 3/8" (35x35mm) Straight Set Nominal Sheet Size: 12 5/8" x 12 5/8" (321 x 321mm)



7/8" x 7/8" (22x22mm) Offset Joint Nominal Sheet Size: 11 1/8" x 11 1/8" (282 x 282mm)



7/8" x 1 3/8" (22x35mm) Offset Joint Nominal Sheet Size: 11 1/8" x 11 1/8" (282 x 282mm)



1 3/8" x 1 3/8" (35x35mm) Offset Joint Nominal Sheet Size: 11 1/8" x 11 1/8" (282 x 282mm)



1/2" x 4" (12.7 x 102mm) Prose Nominal Sheet Size: 8 3/8" x 12 1/8" (213 x 308mm)



5/8" x **4 3/8"** (16 x 111mm) **Vibrato**Nominal Sheet Size: 11 1/8" x 11 7/8"
(282 x 302mm)



Nominal Sheet Size: 11 7/8" x 11 7/8" (302 x 302mm)



CrescendoNominal Sheet Size: 11 5/8" x 12" (295 x 305mm)



1" x 4" (25 x 100mm) Interlude Nominal Sheet Size: 11 1/8" x 12 1/8" (282 x 308mm)



Ovation
Nominal Sheet Size: 13"x 13"
(330 x 330mm)

Trim is available in the standard color palette. Shown in Platinum Irid. All sizes nominal.



7/8" \times 7/8" Quarter Round (22 \times 22mm)



7/8" x 1 3/8" **V-Cap** (22 x 35mm)



1 3/8" x 1 3/8" V-Cap (35 x 35mm)



7/8" x **7/8" Cove** (22 x 22mm)




7/8" x 1 3/8" Cove (22 x 35mm)



1 3/8" x 1 3/8" Cove (35 x 35mm)











CURBSIDE TO OCEANSIDE

Our products are beginning a new life after serving as things like juice containers, pickle jars and Corona bottles. The glass has been sorted, cleaned and crushed to precise specifications. The recycled glass is combined with raw materials that have been filtered through extensive quality assurance processes. All in all, we are working responsibly to bring you an "up-cycled" product with an absolute commitment to sustainable practices.

LEED CERTIFICATION

Oceanside Glasstile uses more than two million pounds of bottle glass from curbside recycling programs each year. Increased use of recycled materials is a criterion in our ongoing manufacturing improvements that we are able to collaborate on with our glass art center (manufacturing plant), which is just 10 minutes south of the U.S. border. These two elements lend to LEED Points: MRC 4, 4.1 and 4.2 (pertaining to recycled content) and MRC 5, 5.1 and 5.2 (pertaining to location). Artisan heritage dating to the 1960's is wed with two decades of pioneering the green market, the result being authentic design coupled with sustainable manufacturing.

DEDICATED SERVICES

As the manufacturer (not a distant importer) of such distinctive lines of tile, we stand behind our products with unwavering confidence. Being an innovation leader and expert in glass tile manufacturing we understand the importance of providing the most comprehensive service in order to support your architectural project. We offer the most dedicated and knowledgeable technical services support in the industry. Our team has developed detailed installation instructions that are backed up with personal guidance for both contractors and homeowners at any stage of the construction process. From the original inspiration to the final installation, Oceanside Glasstile delivers seamless service for a gratifying tile experience as you fulfill your own design dreams.

Feel free to contact our Technical Support team at 877-648-8222 or e-mail at techsupport@glasstile.com.

NOT ALL GLASS IS CREATED EQUAL

Machine made products from overseas proliferate the market, but there are many aesthetic differences between seemingly similar mosaics. Consider these:

Does the surface finish have iridescence that is an inconsistent "oil slick", or does it possess a natural, flowing character? Does the face of the tile have striated lines that will make it difficult to clean? Do the backs of the mosaics have an indentation that shows through the tile?

Finally, the most important quality is one that cannot be seen by the naked eye. If the glass is not properly cooled (annealed) during manufacturing, it will have a latent stress that can cause cracking or other failures down the road. At Oceanside Glasstile, we do not cut corners or remove steps. We believe beauty and durability go hand-in-hand with the utmost product quality that protects your lasting investment.

RECOMMENDED APPLICATIONS AND TEST RESULTS

RECOMMENDED APPLICATIONS :: MUSE										
Locatio	Irid	Non-Irid	Matte							
WALLS	Interior	•	•	•						
	Exterior	•	•	•						
El CODE	Interior	•		•						
FLOORS	Exterior	•		•						
COUNTERTOPS	Powder Room	•	•	•						
COUNTERTOPS	Kitchen	•		•						
SUBMERGED	•	•	•							
FLOOR USAGE LEV	Heavy Residential	N/A	Light Commercial							

TEST RESULTS :: MUSE									
TEST #	TYPE of TEST	Irid	Non-Irid	Matte					
C1028	Static Coefficient of Friction	Dry=.77 Wet=.55	Dry=.86 Wet=.81						
C648	Breaking Strength	≥350 lbf.							
C424	Crazing Resistance	No Affect, 1 Cycle @150 PSI							
C650	Chemical Resistance	No Affect							
C373	Water Absorption	<.5%, Impervious							
C1026	Freeze Thaw Resistance	Pass							

NOTE: Irid = Iridescent, Non-Irid = Non-Iridescent

Heavy Residential:


Residential flooring areas that are subject to normal footwear traffic with occasional amounts of abrasive soil. Some examples would be: halls, kitchens and corridors.


Light Commercial:

Non-industrial, commercial flooring areas that are subject to normal footwear traffic (less than 50 people per hour) with occasional amounts of abrasive soil. Some examples would be: boutique showrooms and corporate office spaces.









RECYCLED CONTENT

All Oceanside Glasstile is made primarily from silica sand, an abundant natural resource, with many colors also containing recycled content that may include pre-consumer* and/or post-consumer** recycled bottle glass from curbside recycling programs. See the chart below for specific content by color.

- * Pre-consumer materials are generated during our manufacturing process and may consist of scrap and trimmings that were never used in the consumer market.
- ** Post-consumer material is an end product that has completed its life cycle as a consumer item and would otherwise have been disposed of as a solid waste. Oceanside Glasstile's post-consumer material is recycled bottle glass (cullet) from curbisde recycling programs.

MONOCHROMATIC COLORS											
Color Name	Pre- Consumer*	Post- Consumer**	Total Recycled Content	Color Name	Pre- Consumer*	Post- Consumer**	Total Recycled Content	Color Name	Pre- Consumer*	Post- Consumer**	Total Recycled Content
AMBER	30%	0%	30%	FLEET BLUE	30%	0%	30%	RAINBOW	98%	0%	98%
AQUA	30%	0%	30%	HARVEST	30%	0%	30%	RED	55%	0%	55%
BLACK	98%	0%	98%	HENNA	30%	0%	30%	SANDSTONE	30%	20%	50%
BONDI	15%	82%	97%	INCENSE	98%	0%	98%	SAPPHIRE	40%	40%	80%
BRONZE	98%	0%	98%	MOONSTONE	30%	20%	50%	SHADOW	30%	0%	30%
CANARY	0%	30%	30%	OLIVE	30%	0%	30%	TAHOE	30%	0%	30%
CANE	30%	0%	30%	OXYGEN	30%	0%	30%	TIDE	15%	82%	97%
CLEAR	30%	0%	30%	PACIFIC	30%	40%	70%	TOURMALINE	98%	0%	98%
COBALT	15%	82%	97%	PEARL	30%	20%	50%	TROPICAL REEF	15%	82%	97%
EQUATOR	30%	0%	30%	PEWTER	98%	0%	98%	TRUFFLE	30%	40%	70%
				PLATINUM	30%	40%	70%	WHITE	30%	0%	30%

BLENDS											
Blend Name	Pre- Consumer*	Post- Consumer**	Total Recycled Content	Blend Name	Pre- Consumer*	Post- Consumer**	Total Recycled Content	Blend Name	Pre- Consumer*	Post- Consumer**	Total Recycled Content
BEACH BLONDE	30%	13%	43%	ESCAPE	30%	0%	30%	PUGET SOUND	30%	0%	30%
BLUE EYES	30%	30%	60%	FRONTIER	30%	7%	37%	RAVE	65%	18%	83%
BOSSANOVA	32%	30%	62%	ICE TEA	30%	0%	30%	SPRING FLING	15%	15%	30%
BREATHE	20%	55%	75%	INDIGO	8%	61%	69%	SUEDE	30%	0%	30%
CANDLELIGHT	30%	13%	43%	LAGOON	28%	69%	97%	SUMMER ISLE	30%	0%	30%
CINNABAR	30%	0%	30%	MENDOCINO	30%	0%	30%	SUNDOWNER	24%	33%	57%
COOL WATERS	26%	31%	57%	MERINGUE	15%	15%	30%	SULTRY	30%	20%	50%
COPPER TONE	53%	0%	53%	MOROCCAN DESERT	98%	0%	98%	TAPENADE	30%	16%	46%
CRÈME BRÛLÉE	30%	7%	37%	NORTHERN LIGHTS	98%	0%	98%	TIGER'S EYE	30%	30%	60%
CRYSTALS	32%	30%	62%	OBSIDIAN	64%	0%	64%	TORTOISESHELL	30%	27%	57%
CYPRESS BAY	15%	82%	97%	PAMPER	30%	0%	30%	VEIL	30%	0%	30%
DISCO INFERNO	49%	27%	76%	PALOMA	30%	13%	43%	WHISPER	30%	26%	56%
ENCHANTMENT	53%	0%	53%	PROMISE	30%	8%	38%				